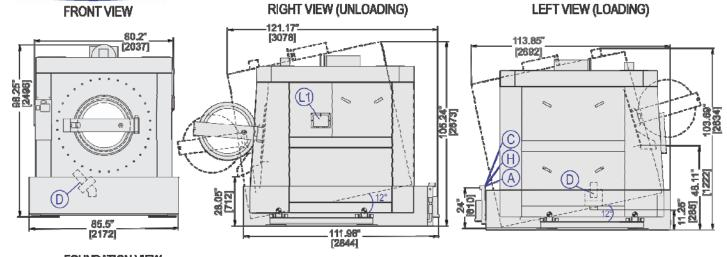
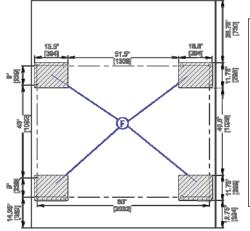
# 48040 F7D

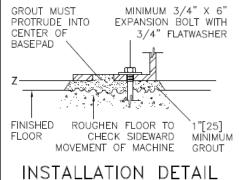
275 LB. (125KG) CAPACITY
SUSPENDED WASHER-EXTRACTOR

### **SPECIFICATION SHEET**



### FOUNDATION VIEW





### LEGEND

LEGEND				
Α	Main air connection, 0.75" (19 mm) NPT			
С	Cold water inlet, 1.5" (38 mm) GHT			
D	Drain to sewer, 4" pipe connection			
Е	Electrical connection			
F	Foundation pads			
Н	Hot water inlet, 1.5" (38 mm) GHT			
L1	Standard soap chute			

### **MECHANICAL SPECIFICATIONS**

Capacity – lb (kg)	275 (125)
Cylinder Diameter x Depth – in (mm)	48 x 40 (1219x1016)
Door Opening – in (mm)	30.5 (775)
Cylinder Volume – cu. ft. (L)	42 (1188)
Machine Dimensions (W x D x H) – in (mm)	85.5 x 111.98 x 98.25 (2172x2844x2496)
Shipping Dimensions (W x D x H) – in (mm)	87 x 124 x 102.4 (2210x3150x2600)
Motor – HP (kW)	25 (18.6)
Wash Speeds – RPM	20-40
Distribution Speed – RPM	66
Extraction Speeds – RPM	200-664
Extraction G-Force	300
Water Pressure (Required) – psi (bar)	10-75 (0.69-5.17)
Water Valve Cv Rating	49.1 (185.9)
Static Weight – lb (kg) ♦	12,344 (5599)
Max. Dynamic Load RMS - lb (kg) ∻	1459.68 (662.10)
Frequency (Hz)	11.07

#### **ELECTRICAL SPECIFICATIONS**

Voltage	Running Amps	Fuse (Amps)	Circuit Breaker (Amps)		
208/3/60	62	FRN75	75		
220/3/50-60	60	FRN75	75		
240/3/60	59	FRN75	75		
380/3/50-60	33	FRS50	50		
400/3/50	33	FRS50	50		
415/3/50	33	FRS50	50		
480/3/50	32	FRS50	50		
600→480/3/60	32	FRS50	50		

▼ See dimensional drawing for complete details.

It is the sole responsibility of the owner/user to assure that the floor and/or any other supporting structure exceeds not only all applicable building codes, but also that the floor and/or any other supporting structure for each washer-extractor or group of washer-extractors has sufficient strength and rigidity (i.e., a natural or resonant frequency many times greater than the rotational machine speed with a reasonable factory of safety) to support the weight of all the fully loaded machine(s) including the weight of the water and goods, and including the published 360° rotating sinusoidal RMS forces that are transmitted by the machine(s). Contact the factory for additional machine data for use by a structural engineer.

## 48040 F7D

275 LB. (125KG) CAPACITY
SUSPENDED WASHER-EXTRACTOR

### **SPECIFICATION SHEET**

#### Standard Features:

- MilTouch™ programmable controller
- RinSave® water saving technology
- · Color graphic display
- Single-motor inverter drive
- Air-operated valves
- Programmable overnight bath soak
- Programmable water temperature for each bath
- Suspension system
- Tapered roller bearings
- Large cylinder perforations
- Ten (10) liquid chemical injection ports
- · Control reads in English/second language
- 5-year limited warranty on frame, cylinder & shell



### **Optional Features:**

- 5 compartment flushing supply injector
- Tilting option

### Why Purchase Milnor?

- MilTouch™ touch screen control, utilizing resistive touch screen technology and full VGA resolution, has a clear and informative display which shows current machine status info including total formula time and time elapsed. Formulas can be developed on a PC, saved to USB external memory and uploaded with a screen touch. Controller also provides intuitive fault diagnosis and relevant troubleshooting suggestions. BENEFIT: Fewer operator errors.
- 300-G high extract provides excellent moisture removal. Lower extract speeds are available for uniforms, delicate textiles and blended fabrics.
   BENEFIT: Better extraction saves dryer fuel.
- 10 liquid chemical ports and signals.
   BENEFIT: Promotes consistency and allows flexibility.
- Larger cylinder perforated-area generates better wash quality, better rinsing and better extraction. BENEFIT: Better extraction saves dryer fuel.
- Faster process times reduce fabric wear, promoting longer linen life!
   BENEFIT: Saves linen replacement costs.
- Superior product support through local, highly-skilled dealers.
   BENEFIT: Faster repairs mean less downtime.



Safe chemical injection



Superior cylinder design



Hydro-Cushion® suspension

Contact Milnor for your local, authorized dealer:

Pellerin Milnor Corporation PO Box 400 • Kenner, LA 70063 t: 504-467-9591 • f: 504-468-3094

